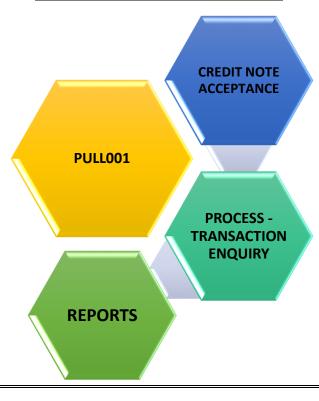
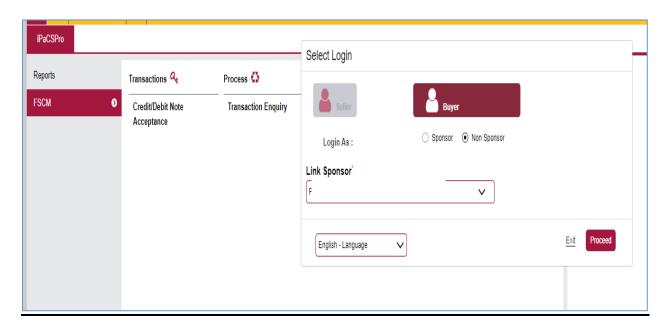
WORKFLOW TEMPLATE FOR DEALER

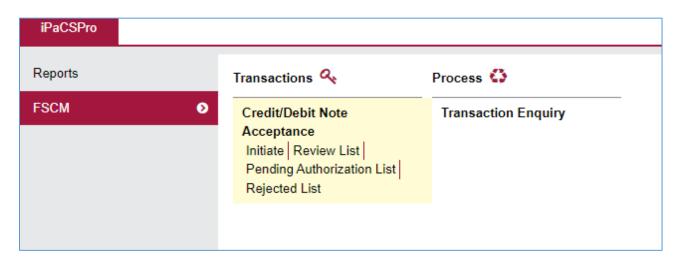


After Login into the iPaCS Portal the User enter FSCM module as shown below:



Credit/Debit note can be used by the **buyer** while making the payment to the seller under invoice payment Tab

The same can generic or Invoice specific.







Reports:

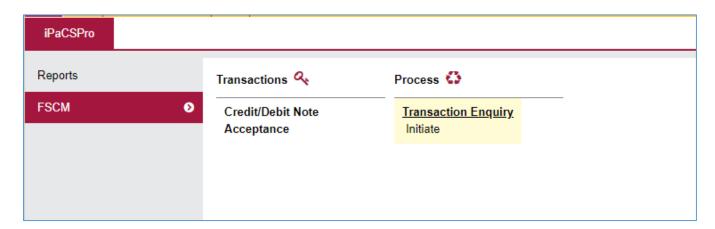
List of report available for audit purpose, daily check and tally of data in the system for easy reconciliation.

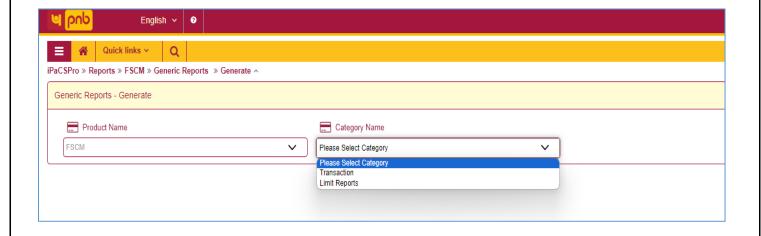


⇒Transaction enquiry:

The data related to transactions, dealer can be enquiring with this menu.

For dealer:





Logout from the Module: Logout option to be used to exit from the application. To log out of the system: From the menu bar, click on (Logout Icon). The following message appears PacSPro > Deathboard Advertisement