

	SHAREHOLDING PATTERN	
1 Name of Listed Entity:	PUNJAB NATIONAL BANK	
2 Scrip Code/Name of Scrip/Class of Security	Equity	
3 Share Holding Pattern Filed under: Reg. 31(1)(a)/Reg. 31(1)(b)/Reg.31(1)(c)	Reg.31(1)(b)	
a. If under 31(1)(b) then indicate the report for Quarter ending	31 <sup>st</sup> March, 2025	
b. If under 31(1)(c) then indicate date of allotment/extinguishment		
Declaration: The Listed entity is required to submit the following declaration to the extent of submission of information: -		
Particulars	Yes*	No*
1 Whether the Listed Entity has issued any partly paid up shares?		No
2 Whether the Listed Entity has issued any Convertible Securities or Warrants?		No
3 Whether the Listed Entity has any shares against which depository receipts are issued?		No
4 Whether the Listed Entity has any shares in locked-in?		No
5 Whether any shares held by promoters are pledge or otherwise encumbered?		No



Category (I)	Category of Shareholder (II)	No. of Shareholders (III)	No. of fully paid Equity Share held (IV)	No. of Partly Paid Equity Shares held (V)	No. of shares underlying Depository Receipts (VI)	Total Nos. of Shares Held (VII) = IV+V+VI	Shareholding as a % of total no of Shares (calculated as per SCRR 1957) (VIII) as a % of (A+B+C2)	No of Voting	Rights held (I	n each class of X)	securities	No of shares underlying outstanding convertible securities (including warrants) (X)	Shareholding as a % assuming full conversions of convertible securities (as a % of diluted equity capital) (XI)=VII+X as a % of (A+B+C2)	Sha	ocked in ares (II)	otherwise	res pledged or e encumbered (XIII)	No. of Equity Shares Held in Dematerialized form (XIV)
								Class X	Class Y	Total	Total as a % of (A+B+C)			No. (a)	As a % of total shares held (b)	No. (a)	As a % of total shares held (b)	
(A)	Promoter & Promoter Group	1	8054125685	0	0	8054125685	70.0789	8054125685	0	8054125685	70.0789	0	70.0789	0	0.0000	0	0.0000	8054125685
(B)	Public	2653664	3438817583	0	0	3438817583	29.9211	3438817583	0	3438817583	29.9211	0	29.9211	0	0.0000	198084093	5.7602	3430841209
(C)	Non Promoter - Non Public	0	0	0	0	0	0.0000	0	0	0	0.0000	0	0.0000	0	0.0000	0	0.0000	0
(C1)	Shares Underlying DRs	0	0	0	0	0	0.0000	0	0	0	0.0000	0	0.0000	0	0.0000	0	0.0000	0
(C2)	Share Held by Employees Trusts	0	0	0	0	0	0.0000	0	0	0	0.0000	0	0.0000	0	0.0000	0	0.0000	0
	Total	0	0	0	0	0	0.0000	0	0	0	0.0000	0	0.0000	0	0.0000	0	0.0000	0
	Total A+B+C1+C2	2653665	11492943268	0	0	11492943268	100.0000	11492943268	0	11492943268	100.0000	0	100.0000	0	0.0000	198084093	1.7235	11484966894



## PUNJAB NATIONAL BANK

### SUADEUOLDING DATTEDN AS ON 21st March 202

							:	SHAREHOLDIN	IG PATTERN AS O	ON 31 <sup>st</sup> March	, 2025									
						Tabl	le - II Stateme	nt showing sh	areholding patter	n of the Promo	oter and Pr	omer Group								
S. No.	Category & Name of the Shareholder (I)	Entity type i.e. promoter OR promoter group entity (except promoter)	PAN (II)	No. of Shareholders (III)	No. of fully paid Equity Share held (IV)	No. of Partly Paid Equity Shares held (V)	No. of shares underlying Depository Receipts (VI)		Shareholding as a % of total no. of Shares (calculated as per SCRR 1957) (VIII) as a % of (A+B+C2)	No of Vo	sec	s held in each c urities IX)	lass of	No of shares underlying outstanding convertible securities (including warrants) (X)	Shareholding as a % assuming full conversions of convertible securities (as a % of diluted equity capital) (XI)=VII+X as a % of (A+B+C2)		of Locked in Shares (XII)	No. of Shar or oth encum (X	erwise bered	No. of Equity Shares held in Dematerialized form (XIV)
										Class X	Class Y	Total	Total as a % of (A+B+C)			No. (a)	As a % of total shares held (b)	No. (a)	As a % of total shares held (b)	
(1)	Indian																			
(a)	Individual			0	0	0	0	0	0.0000	0	0	0	0.0000	0	0.0000	0	0.0000	0	0.0000	0
(b)	HUF			0	0	0	0	0	0.0000	0	0	0	0.0000	0	0.0000	0	0.0000	0	0.0000	0
(c)	Central Govt /state Govt/ President of India			1	8054125685	0	0	8054125685	70.0789	8054125685	0	8054125685	70.0789	0	70.0789	0	0.0000	0	0.0000	8054125685
	President of India				8054125685	0	0	8054125685	70.0789		0		70.0789	0		0	0.0000	0	0.0000	8054125685
(d)	Financial Inst./banks			0	0	0	0	0	0.0000	0	0	0	0.0000	0		0	0.0000	0	0.0000	0
(e)	Any other																			
	Other - Body Corporate			0	0	0	0	0	0.0000	0	0	0	0.0000	0	0.0000	0	0.0000	0	0.0000	0
	Sub - Total			1	8054125685	0	0	8054125685	70.0789	8054125685	0	8054125685	70.0789	0	70.0789	0	0.0000	0	0.0000	8054125685
(2)	Foreign									1										
(a)	Individual (NRI/ Foreign Individual )			0	0	0	0	0	0.0000	0	0	0	0.0000	0	0.0000	0	0.0000	0	0.0000	0
(b)	Government			0	0	0	0	0	0.0000	0	0	0	0.0000	0	0.0000	0	0.0000	0	0.0000	0
(c)	Institutions			0	0	0	•	0	0.0000	0	0	0	0.0000	0	0.0000	0	0.0000	0	0.0000	0
(d)	Foreign Portfolio Investor			0	0	0	0	0	0.0000	0	0	0	0.0000	0	0.0000	0	0.0000	0	0.0000	0
(e)	Any Other																			
	Sub - Total			0	0	0	0	0	0.0000	0	0	0	0.0000	0	0.0000	0	0.0000	0	0.0000	0
	Total Shareholding of Promoter and Promotor Group			1	8054125685	0	0	8054125685	70.0789	8054125685	0	8054125685	70.0789	0	70.0789	0	0.0000	0	0.0000	8054125685

## PUNJAB NATIONAL BANK SHAREHOLDING PATTERN AS ON 31<sup>st</sup> March, 2025 Table - III Statement showing shareholding pattern of the Public shareholding

		Nach	No. of fully	No. Of Partly Paid	No. of shares	Total Nos.	Shareholding as a % of total no. of	No. of Voting		s held in each ities (IX)	class of	No. of shares underlying	Shareholding as a % assuming full conversions of	Loc Sł	o. of ked in hares (XII)	No. of S pledge otherv encumb (XIII	d or /ise bered	No. of Equity	Sub-catego	orization ( (XV)	of shares
S. No.	Category & Name of the Shareholder (I)	No. of Shareholders (III)	paid Equity Share Held (IV)	Equit	underlying Depository Receipts	of Shares Held (VII) =	Shares (calculated as per SCRR	No. of	Voting	Rights	Total	outstanding convertible securities	convertible securities (as a % of		As a %		As a %	form	Shareholdi	ng (No. o under	f shares)
			(17)	s Held (V)	(VI)	IV+V+VI	1957) (VIII) as a % of (A+B+C2)	Class X	Class Y	Total	as a % of (A+B+ C)	(including warrants) (X)	diluted equity capital) (XI)=VII+X as a % of (A+B+C2)	No. (a)	of total shares held (b)	No. (a)	of total shares held (b)	(XIV)		Sub- ategory (II)	Sub- category (III)
(1)	Institutions																				
(a)	Mutual Funds	37	541835125	0	0	541835125	4.7145	541835125	0	541835125	4.7145	0	4.7145		0.0000	12520000	2.3107	541827535			ļ
	SBI Contra Fund		197916657	0	0	197916657	1.7221	197916657	0	197916657	1.7221	0	1.7221	0	0.0000	4000000	2.0211	197916657			ا <u>ــــــا</u>
(b)	Venture Capital Funds	0	0	0	0	0	0.0000	0	0	0	0.0000	0	0.0000		0.0000	0	0.0000	0			ļļ
(c)	Alternate Investment Funds	5	875575	0	0	875575	0.0076	875575	0	875575	0.0076	0	0.0076		0.0000	3156	0.3604	875575			ļ
(d)	Banks	17	4579469	0	0	4579469	0.0398	4579469	0	4579469	0.0398	0	0.0398		0.0000	0	0.0000	4576479			l
(e)	Insurance Companies	20	1138794593	0	0	1138794593	9.9086	1138794593	0	1138794593	9.9086	0	9.9086	0	0.0000	0	0.0000	1138794478			ļ
	Life Insurance Corporation of India		1052176550	0	0	1052176550	9,1550	1052176550	0	1052176550	9.1550	0	9.1550	0	0.0000	0	0.0000	1052176550			ļ
(f)	Provident Funds/ Pension Fund	0	0	0	0	0	0.0000	0	0	0	0.0000	0	0.0000		0.0000	0	0.0000	0			
(g)	Asset Reconstruction Companies	0	0	0	0	0	0.0000	0	0	0	0.0000	0	0.0000	0	0.0000	0	0.0000	0			1
(h)	Sovereign Wealth Funds	0	0	0	0	0	0.0000	0	0	0	0.0000	0	0.0000	0	0.0000	0	0.0000	0			,,
(i)	NBFCs registered with RBI	0	0	0	0	0	0.0000	0	0	0	0.0000	0	0.0000	0	0.0000	0	0.0000	0			,,
(j)	Other Financial Institutions	2	620	0	0	620	0.0000	620	0	620	0.0000	0	0.0000	0	0.0000	0	0.0000	620			,,
	Sub-total (B)(1)	81	1686085382	0	0	1686085 <mark>382</mark>	14.6706	1686085382	0	1686085382	14.6706	0	14.6706	0	0.0000	12523156	0.7427	1686074687			
(2)	Institutions (Foreign)																				
(a)	Foreign Direct Investment	0	0	0	0	0	0.0000	0	0	0	0.0000	0	0.0000	0	0.0000	0	0.0000	0			ļ
(b)	Foreign Venture Capital Investors	0	0	0	0	0	0.0000	0	0	0	0.0000	0	0.0000	0	0.0000	0	0.0000	0			ļ
(c)	Sovereign Wealth Funds	0	0	0	0	0	0.0000	0	0	0	0.0000	0	0.0000		0.0000	0	0.0000	0			
	Foreign Portfolio Investors																				
(d)	Category I Foreign Portfolio Investors	525	633970691	0	0	633970691	5.5162	633970691	0	633970691	5.5162	0	5.5162	0	0.0000	0	0.0000	633970691			J
(e)	Category II	22	21604609	0	0	21604609	0.1880	21604609	0	21604609	0.1880	0	0.1880	0	0.0000	0	0.0000	21604609			ļ
	Overseas Depositories (holding DRs) (balancing																				
(f)	figure) OTHER - Foreign Institution	0	0	0	0	0	0.0000	0	0	0	0.0000	0	0.0000		0.0000	0		0			
	Investor	28	16100	0	0	16100	0.0001	16100	0	16100	0.0001	0	0.0001		0.0000	0	0.0000	0			ļ
	OTHER - Foreign Bank	1	115	0	0	115	0.0000	115	0	115	0.0000	0	0.0000		0.0000	0	0.0000	115			ļ
	Sub-Total B(2) Central Government / State	576	655591515	0	0	655591515	5.7043	655591515	0	655591515	5.7043	0	5.7043	0	0.0000	0	0.0000	655575415			ļ
(3)	Government(s)																				ļ
(a)	Central Government / President of India	0	0	0	0	0	0.0000	0	0	0	0.0000	0	0.0000	0	0.0000	0	0.0000	0			ļ 
(b)	State Government / Governor	0	0	0	0	0	0.0000	0	0	0	0.0000	0	0.0000	0	0.0000	0	0.0000	0			Ţ
(c)	Shareholding by Companies or Bodies Corporate where Central / State Government is a promoter	5	365310	0	0	365310	0.0032	365310	0	365310	0.0032	0	0.0032		0.0000	0	0.0000	365310			
	Sub-Total B(3)	5	365310	0	0	365310	0.0032	365310	0	365310	0.0032	0	0.0032	0	0	0	0	365310			
(4)	Non-institutions										-						-				

(a)	Associate companies / Subsidiaries	0	0	0	0	0	0	о	0	0	0	0	0	0	0	0	0	0	
(b)	Directors and their relatives (excluding independent directors and nominee directors)	0	0	0	0	0	0	0	0	0	0	0	0	0	0	0	0	0	
(c)	Key Managerial Personnel	0	0	0	0	0	0	0	0	0	0	0	0	0	0	0	0	0	
(d)	Relatives of promoters (other than 'immediate relatives' of promoters disclosed under 'Promoter and Promoter Group' category)	0	0	0	0	0	0	0	0	0	0	0	0	0	0	0	0	0	
(e)	Trusts where any person belonging to 'Promoter and Promoter Group' category is 'trustee', 'beneficiary', or 'author of the trust'	0	0	0	0	0	0	0	0	0	0	0	0	0	0	0	0	0	
(f)	Investor Education and Protection Fund (IEPF)	0	0	0	0	0	0	0	0	0	0	0	0	0	0	0	0	0	
(g)	Resident Individuals holding nominal share capital up to Rs. 2 lakhs	2613373	897102593	0	0	897102593	7.8057	897102593	0	897102593	7.8057	0	7.8057	0	0	117984249	13.1517	889422618	
(h)	Resident Individuals holding nominal share capital in excess of Rs. 2 lakhs	309	85969461	0	0	85969461	0.748	85969461	0	85969461	0.748	0	0.748	0	0	38249948	44.4925	85969461	
(i)	Non Resident Indians (NRIs)- Non - Repatriable	6824	9375906	0	0	9375906	0.0816	9375906	0	9375906	0.0816	0	0.0816	0	0	164044	1.7496	9375906	
	Non Resident Indians (NRIs)- Repatriable	6661	16282368	0	0	16282368	0.1417	16282368	0	16282368	0.1417	0	0.1417	0	0	48189	0.296	16278919	
(j)	Foreign Nationals	2	720	0	0	720	0	720	0	720	0	0	0	0	0	0	0	720	
(k)	Foreign Companies	1	4715	0	0	4715	0	4715	0	4715	0	0	0	0	0	0	0	4715	
(I)	Bodies Corporate	3399	56877549	0	0	56877 <mark>549</mark>	0.4949	56877549	0	56877549	0.4949	0	0.4949	0	0	19100098	33.5811	56674084	
(m)	Trusts	53	795087	0	0	795 <mark>087</mark>	0.0069	795087	0	795087	0.0069	0	0.0069	0	0	57773	7.2662	780397	
	OTHER - HUF	22342	30042343	0	0	30042 <mark>343</mark>	0.2614	30042343	0	30042343	0.2614	0	0.2614	0	0	9934936	33.0698	29994343	
	OTHER - Clearing Member/House - Corp	20	113826	0	0	113 <mark>826</mark>	0.001	113826	0	113826	0.001	0	0.001	0	0	0	0	113826	
	OTHER - Clearing Member/House - Ind	17	144118	0	0	144 <mark>118</mark>	0.0013	144118	0	144118	0.0013	0	0.0013	0	0	21700	15.0571	144118	
	OTHER - Unclaimed/Suspense/Escrow A/c	1	66690	0	0	66690	0.0006	66690	0	66690	0.0006	0	0.0006	0	0	0	0	66690	
	Sub-Total (B)(4)	2653002	1096775376	0	0	1096775376	9.543	1096775376	0	1096775376	9.543	0	9.543	0	0	185560937	16.9188	1088825797	
	Total Public Shareholding (B) = (B)(1) + (B)(2) + (B)(3) + B(4)	2653664	3438817583	0	0	3438817583	29.9211	3438817583	0	3438817583	29.9211	0	29.9211	0	0	198084093	5.7602	3430841209	

# 

S. No.	Category & Name of the Shareholder	PAN	No. of Shareholders	No. of fully paid Equity	No. of Partly Paid Equity	No. of shares underlying	Total Nos. of Shares	Shareholding as a % of total no. of Shares (calculated as		oting Rig class of s (I)	ecuritie	d in each es	No. of shares underlying outstanding convertible	Shareholding as a % assuming full conversions of convertible securities (as a	in S	f Locked Shares (XII)	Sł plec oth encu	lo. of hares dged or erwise imbered (XIII)	No of Equity Shares held in Dematerialized
	(I)	(II)	(111)	Share held	Shares held	Depository Receipts (VI)	held (VII) = IV+V+VI	per SCRR 1957) (VIII) as a %	No of	Voting Ri	ghts	Total as	securities (including	% of diluted equity capital)		As a % of total		As a % of total	form (XIV)
				(IV)	(V)			of (A+B+C2)	Class X	Class Y	Total	a % of (A+B+C)	warrants) (X)	(XI)=VII+X as a % of (A+B+C2)	No. (a)	shares held (b)	No. (a)	shares held (b)	
(1)	Custodian/DR Holder		•	•	•									•			•		
(a) (2) (a)	names Employees Benefit Trust (under SEBI Based employees benefit) Regulation 2014 names									N./	۹.								
	Toral Non-Promoter Non Public shareholding C = C1+C2																		
							0												

### PUNJAB NATIONAL BANK SHAREHOLDING PATTERN AS ON 31<sup>st</sup> March, 2025 \_ . . . . . . . .. . .

						Table V- Statement showing details of significant beneficial ow	ners		
			e significant I owner (i)			Details of the registered owner (ii)	Significant Bene	olding/ exercise of right of the ficial Owner in the Bank, whether irect or indirect (iii)	
Sr. No.	Name	PAN	Nationality	Name	PAN	Nationality	Number of shares	Shareholding as a % of total no. of shares (calculated as per SCRR, 1957) As a % of (A+B+C2)	Date of creation / acquisition of significant beneficial interest (IV)
						NA			



	_			
C	F	1	1	
	F	2	,	






## PUNJAB NATIONAL BANK

## SHAREHOLDING PATTERN AS ON 31<sup>st</sup> March, 2025

## Table VI - Statement showing foreign ownership limits

	Board approved limits	Limits utilized
As on shareholding date	20.00	5.85
As on the end of previous 1 <sup>st</sup> quarter	20.00	5.85
As on the end of previous 2 <sup>nd</sup> quarter	20.00	8.56
As on the end of previous 3 <sup>rd</sup> quarter	20.00	5.66
As on the end of previous 4 <sup>th</sup> quarter	20.00	4.97



		PUNJAB NATIONAL BANK Shareholding Pattern as on 31 <sup>st</sup> March, 2025	
		Details of Shares which remain unclaimed for Public	
Sr. No.	Number of Shareholders	Outstanding shares held in Demat or unclaimed suspense account	Voting rights which are frozen
1	463	94798	94798

