	SHAREHOLD	DING PATTERN
1	Name of Listed Entity:	Punjab National Bank
2	Scrip Code/Name of Scrip/Class of Security	Equity
3	Share Holding Pattern Filed under: Reg. 31(1)(a)/Reg. 31(1)(b)/Reg.31(1)(c)	Reg.31(1)(b)
	a. If under 31(1)(b) then indicate the report for Quarter ending	31 st December, 2024
	b. If under 31(1)(c) then indicate date of allotment/extinguishment	
	Declaration: The Listed entity is required to submit the following declaration to the extent	
4	of submission of information:-	
	Particulars	Yes* No*
	1 Whether the Listed Entity has issued any partly paid up shares?	No
	2 Whether the Listed Entity has issued any Convertible Securities or Warrants?	No
	3 Whether the Listed Entity has any shares against which depository receipts are issued?	No
	4 Whether the Listed Entity has any shares in locked-in?	No
	5 Whether any shares held by promoters are pledge or otherwise encumbered?	No



						Ţ		Punjab Nationa g Pattern as on 3 y Statement Holo	1 st Dece	mber, 2024 pecified Securitie	25								
Category (I)	Category of Shareholder (II)	No of Shareholders (III)	No. of fully paid Equity Share Held (IV)	No. of Partly Paid Equity Shares Held (V)	No. of shares underlying Depository Receipts (VI)	Total Nos. Shares Held (VII) = IV+V+VI	Shareholding as a % of total no of Shares (calculated as per SCRR 1957)(VIII) as a % of (A+B+C2)	No of Voting R	U No of Voting Rights held in each class of securities (IX) ((Wa			securities % of diluted (including equity capital) warrants) (X) (XI)=VII+X as a % of (A+B+C2)					No of Shares p otherwise enc (XIII)	umbered	No of Equity Shares Held in Dematerialized form (XIV)
								Class X	Class Y	Total	Total as a % of (A+B+C)			No. (a)	As a % of total shares held (b)	No. (a)	As a % of total shares held (b)		
(A)	Promoter & Promoter Group	1	8054125685	0	0	8054125685	70.0789	8054125685	0	8054125685	70.0789	0	70.0789	0	0.0000	0	0.0000	8054125685	
(B)	Public	2640519	3438817583	0	0	3438817583	29.9211	3438817583	0	3438817583	29.9211	0	29.9211	0	0.0000	226869886	6.5973	3430779334	
(C)	Non Promoter - Non Public	0	0	0	0	0	0.0000	0	0	0	0.0000	0	0.0000	0	0.0000	0	0.0000	0	
(C1)	Shares Underlying DRs	0	0	0	0	0	0.0000	0	0	0	0.0000	0	0.0000	0	0.0000	0	0.0000	0	
(C1)	Share Held By Employees	0	0	0	0	0	0.0000	0	0	0	0.0000	0	0.0000	0	0.0000	0	0.0000	0	
(C2)	Trusts	0	0	0	0	0	0.0000	0	0	0	0.0000	0	0.0000	0	0.0000	0	0.0000	0	
	Total	0	0	0	0	0	0.0000	0	0	0	0.0000	0	0.0000	0	0.0000	0	0.0000	0	
	Total A+B+C1+C2	2640520	11492943268	0	0	114 <mark>92943268</mark>	100.0000	11492943268	0	11492943268	<u>100.0</u> 000	0	100.0000	0	0.0000	226869886	1.9740	11484905019	



		Punjab National Bank Shareholding Pattern as on 31 st December, 2024																	
					Table - I	I Statem			ttern of the Pror		oter Gr	oup							
S. No	. Category & Name of the Shareholder (I)	Entity type i.e. promoter OR promoter group entity (except promoter)	PAN	No of Shareholders (III)	No. of fully paid Equity Share Held (IV)	Paid Equity Shares	No. Of shares underlying Depository	Total Nos. Shares Held (VII) = IV+V+VI	(calculated as	No of Voting Ri	f Voting Rights held in each class of securities (IX) v			No of shares underlying outstanding convertible securities (including	Shareholding as a % assuming full conversions of convertible securities (as a % of diluted equity capital) (XI)=VII+X as a % of (A+B+C2)		ple oth encu	of Shares dged or nerwise umbered (XIII)	No of Equity Shares Held in Dematerialized form (XIV)
										Class X	Class Y	Total	Total as a % of (A+B+C)			As a % of No. total (a) shares held (b)	No. (a)	As a % of total shares held (b)	
(1)	Indian																		
(a)	Individual			0	0	0	0	0	0.0000	0	0	0	0.0000	0	0.0000	0 0.0000	0	0.0000	0
(b)	HUF			0	0	0	0	0	0.0000	0	0	0	0.0000	0	0.0000	0 0.0000	0	0.0000	0
(c)	Central Govt. /state Govt./ President Of India			1	8054125685	0	0	8054125685	70.0789	8054125685	0	8054125685	70.0789	0	70.0789	0 0.0000	0	0.0000	8054125685
	President Of India				8054125685	0	0	8054125685	70.0789	8054125685	0	8054125685	70.0789	0	70.0789	0 0.0000	0	0.0000	8054125685
(d)	Financial Institutions/banks			0	0	0	0	0	0.0000	0	0	0	0.0000	0	0.0000	0 0.0000	0	0.0000	0
(e)	Any other																		
	Other - Body Corporate			0	0	0	0	0	0.0000	0	0	0	0.0000	0	0.0000	0 0.0000	0	0.0000	0
	Sub - Total			1	8054125685	0	0	805 <mark>4125685</mark>	70.0789	8054125685	0	80 <mark>54125685</mark>	70.0789	0	70.0789	0 0.0000	0	0.0000	8054125685
(2)	Foreign					· · · · · · · · · · · · · · · · · · ·													
(a)	Individual(NRI/ Foreign Individual)			0	0	0	0	0	0.0000	0	0	0	0.0000	0	0.0000	0 0.0000	0	0.0000	0
(b)	Government			0	0	0	0	0	0.0000	0	0	0	0.0000	0	0.0000	0 0.0000	0	0.0000	0
(c)	Institutions			0	0	0	0	0	0.0000	0	0	0	0.0000	0	0.0000	0 0.0000	0	0.0000	0
(d)	Foreign Portfolio Investor			0	0	0	0	0	0.0000	0	0	0	0.0000	0	0.0000	0 0.0000	0	0.0000	0
(e)	Any Other																		
	Sub - Total			0	0	0	0	0	0.0000	0	0	0	0.0000	0	0.0000	0 0.0000	0	0.0000	0
	Total Shareholding of Promoter and Promotor Group			1	8054125685	0	0	8054125685	70.0789	8054125685	0	8054125685	70.0789	0	70.0789	0 0.0000	0	0.0000	8054125685

						- 11.		PUNJAB NATIC	n 31 st Decemb													
	Category & Name of the Shareholder		No of Shareholders	No. of fully paid	No. Of Partly Paid	No. Of shares	Total Nos.	showing shareholdi Shareholding as a % of total no of Shares (calculated	No of Voting I	Rights held		of securities	underlying	Shareholding as a % assuming full conversions of convertible		f Locked ares (XII)	No of Shares otherwise e (XI	ncumbered	No of Equity Shares Held in	Sub-ca	tegorizatio (XV)	on of shares
S. No.	(1)	PAN (II)	(111)	Equity Share Held (IV)	Equity Shares Held (V)	Depository Receipts (VI)	(VII) = IV+V+V	as per SCRR 1957) (VIII) as a % of (A+B+C2)	No d	of Voting R	ights	Total as a % of	securities (including warrants)	securities (as a % of diluted equity capital)	No.	As a % of total	No. (a)	As a % of total shares	Dematerialize d form (XIV)		under	•
									Class X	Class Y	Total	(A+B+C)	(X)	(XI)=VII+X as a % of (A+B+C2)		shares held (b)		held (b)		Sub- categor (i)	Sub- category (II)	Sub- y category (III)
(1)	Institutions																					•
(a)	Mutual Funds		37	615762024	0	0	615762024	5.3577	615762024	0	615762024	5.3577	0	5.3577	0	0.000 0	13504000	2.1931	615754434			
	SBI Contra Fund			195779008	0	0	195779008	1.7035	195779008	0	195779008	1.7035	0	1.7035	0	0.000 0 0.000	4000000	2.0431	195779008			
(b)	Venture Capital Funds		0	0	0	0	0	0.0000	0	0	0	0.0000	0	0.0000	0	0.000	0	0.0000	0			
(c)	Alternate Investment Funds		7	1366908	0	0	1366908	0.0119	1366908	0	1366908	0.0119	0	0.0119	0	0.000	602168	44.0533	1366908			
(d)	Banks		18	5809869	0	0	5809869	0.0506	5809869	0	5809869	0.0506	0	0.0506	0	0	0	0.0000	5806879			
(e)	Insurance Companies		23	1021250578	0	0	1021250578	8.8859	1021250578	0	1021250578	8.8859	0	8.8859	0	0.000 0	0	0.0000	1021250463		NA	
	Life Insurance Corporation Of India			955922615	o	0	955922615	8.3175	955922615	0	955922615	8.3175	0	8.3175	0	0.000	0	0.0000	955922615			
(f)	Provident Funds/ Pension Fund		0	0	o	0	0	0.0000	0	0	0	0.0000	0	0.0000	0	0.000 0 0.000	0	0.0000	0			
(g)	Asset Reconstruction Companies		0	0	o	0	0	0.0000	0	0	0	0.0000	0	0.0000	0	0.000	0	0.0000	0			
(h)	Sovereign Wealth Funds		0	0	o	0	0	0.0000	0	0	0	0.0000	0	0.0000	0	0.000	0	0.0000	0			
(i)	NBFCs registered with RBI		0	0	0	0	0	0.0000	0	0	0	0.0000	0	0.0000	0	0.000	0	0.0000	0			
(j)	Other Financial Institutions		2	620		0	620		620		620	0.0000		0.0000	0	0.000	0	0.0000	620			
1-1	Sub-total (B)(1)		87	1644189999	0	0	1644189999	14.3061	1644189999	0	1644189999	14.3061	0	14.3061	0	0	14106168	0.8579	1644179304			
(2)	Institutions (Foreign)															0.000						
(a)	Foreign Direct Investment		0	0	0	0	0	0.0000	0	0	0	0.0000	0	0.0000	0	0.000 0 0.000	0	0.0000	0			
(b)	Foreign Venture Capital Investors		0	0	0	0	0	0.0000	0	0	0	0.0000	0	0.0000	0	0.000	0	0.0000	0			
(c)	Sovereign Wealth Funds		0	0	0	0	0	0.0000	0	0	0	0.0000	0	0.0000	0	0	0	0.0000	0			

(d)	Foreign Portfolio Investors Category I	538	633565108	0	0	633565108	5.5126	633565108	0	633565108	5.5126	0	5.5126	0	0.000 0	0	0.0000	633565108
(e)	Foreign Portfolio Investors Category II	20	21939934	0	0	21939934	0.1909	21939934	0	21939934	0.1909	0	0.1909	0	0.000 0	0	0.0000	21939934
(f)	Overseas Depositories (holding DRs) (balancing figure)	0	0	0	0	0	0.0000	0	0	0	0.0000	0	0.0000	0	0.000 0	0	0.0000	0
	OTHER - Foreign Institution Investor	28	16100	0	0	16100	0.0001	16100	0	16100	0.0001	0	0.0001	0	0.000 0	0	0.0000	0
	OTHER - Foreign Bank	1	115	0	0	115	0.0000	115	0	115	0.0000	0	0.0000	0	0.000 0	0	0.0000	115
	Sub-Total B(2)	587	655521257	0	0	655521257	5.7037	655521257	0	655521257	5.7037	0	5.7037	0	0.000 0	0	0.0000	655505157
(3)	Central Government / State Government(s)																	
(a)	Central Government / President of India	0	0	0	0	0	0.0000	0	0	0	0.0000	0	0.0000	0	0.000 0	0	0.0000	0
(b)	State Government / Governor	0	0	0	0	0	0.0000	0	0	0	0.0000	0	0.0000	0	0.000 0	0	0.0000	0
(c)	Shareholding by Companies or Bodies Corporate where Central / State Government is a promoter	6	355641	0	0	355641	0.0031	355641	0	355641	0.0031	0	0.0031	0	0.000 0	o	0.0000	355641
	Sub-Total B(3)	6	355641	0	0	355641	0.0031	355641	0	355641	0.0031	0	0.0031	0	0	0	0	355641
(4)	Non-institutions																	
(a)	Associate companies / Subsidiaries	0	0	0	0	0	0	0	0	0	0	0	0	0	0	0	0	0
(b)	Directors and their relatives (excluding independent directors and nominee directors)	0	0	0	0	0	0	0	0	0	0	0	0	0	0	0	0	0
(c)	Key Managerial Personnel	0	0	0	0	0	0	0	0	0	0	0	0	0	0	0	0	0
(d)	Relatives of promoters (other than 'immediate relatives' of promoters disclosed under 'Promoter and Promoter Group' category)	0	0	0	0	0	0	0	0	0	0	0	0	0	0	0	0	0
(e)	Trusts where any person belonging to 'Promoter and Promoter Group' category is 'trustee', 'beneficiary', or 'author of the trust'	0	0	0	0	0	0	0	0	0	0	0	0	0	0	0	0	0
(f)	Investor Education and Protection Fund (IEPF)	0	0	0	0	0	0	0	0	0	0	0	0	0	0	0	0	0
(g)	Resident Individuals holding nominal share capital up to Rs. 2 lakhs	2600269	910869718	0	0	910869718	7.9255	910869718	0	910869718	7.9255	0	7.9255	0	0	130726241	14.3518	903127868
(h)	Resident Individuals holding nominal share capital in excess of Rs. 2 lakhs	345	90607788	0	0	90607788	0.7884	90607788	0	90607788	0.7884	0	0.7884	0	0	36343517	40.1108	90607788
(i)	Non Resident Indians (NRIs)- Non - Repatriable	6465	8812296	0	0	8812296	0.0767	8812296	0	8812296	0.0767	0	0.0767	0	0	108399	1.2301	8812296
	Non Resident Indians (NRIs)- Repatriable	6561	16946219	0	0	16946219	0.1474	16946219	0	16946219	0.1474	0	0.1474	0	0	62989	0.3717	16942770
(j)	Foreign Nationals	3	5720	0	0	5720	0	5720	0	5720	0	0	0	0	0	0	0	5720
(k)	Foreign Companies	1	4715	0	0	4715	0	4715	0	4715	0	0	0	0	0	0	0	4715
(I)	Bodies Corporate	3500	79588557	0	0	79588557	0.6925	79588557	0	79588557	0.6925	0	0.6925	0	0	34402743	43.2257	79385092
(m)	Trusts	54	542728	0	0	542728	0.0047	542728	0	542728	0.0047	0	0.0047	0	0	57773	10.6449	528038

NA

OTHER - HUF	22597	31042658	0	0	31042658	0.2701	31042658	0	31042658	0.2701	0	0.2701	0	0	11056356	35.6167	30994658	
OTHER - Clearing Member/House - Corp	23	100529	0	0	100529	0.0009	100529	0	100529	0.0009	0	0.0009	0	0	0	0	100529	
OTHER - Clearing Member/House - Ind	20	162798	0	0	162798	0.0014	162798	0	162798	0.0014	0	0.0014	0	0	5700	3.5013	162798	NA
OTHER - Unclaimed/Suspense/ Escrow A/c	1	66960	0	0	66960	0.0006	66960	0	66960	0.0006	0	0.0006	0	0	0	0	66960	
Sub-Total (B)(4)	2639839	1138750686	0	0	1138750686	9.9083	1138750686	0	1138750686	9.9083	0	9.9083	0	0	212763718	18.684	1130739232	
Total Public Shareholding (B) = (B)(1) + (B)(2) + (B)(3) + B(4)	2640519	3438817583	0	0	3438817583	29.9211	3438817583	0	3438817583	29.9211	0	29.9211	0	0	226869886	6.5973	3430779334	





						Table - I	V Stateme	P Shareholdinş ent showing shareh	g Pattern a		ecember		on Public shar	reholder					
S. No.	Category & Name of the Shareholder (I)	PAN (II)	No of Shareholders	No. of fully paid Equity	No. of Partly Paid Equity	No. of shares underlying Depository	Total Nos. Shares	Shareholding as a % of total no of Shares <i>(calculated</i>		ting Rights of securit		ach class	No of shares underlying outstanding convertible	assuming full		Locked in es (XII)		Shares pledged or wise encumbered (XIII)	No of Equity Shares Held in Dematerialized form (XIV)
	Shareholder (i)		(111)	Share Held (IV)	Shares	Receipts		1957)(VIII) as a % of (A+B+C2)	No o	f Voting Ri	ghts		securities (including	equity capital)		As a % of total	No.	As a % of total	
						(0)			Class X	Class Y	Total	a % of (A+B+C)	warrants) (X)	(A+B+C2)	No. (a)	shares held (b)	(a)	shares held (b)	
(1)	Custodian/DR Holder																		
(a)	names																		
	Employees Benefit Trust (under SEBI Based emplyees benefit) Regulation 2014											N.A.							
(a)	names																		
	Toral Non-Promoter Non Public shareholding C = C1+C2									_			-						
	<u>.</u>	•						\smile					\bigcirc						


PUNJAB NATIONAL BANK Shareholding Pattern as on 31st December, 2024 Table V- Statement showing details of significant beneficial owners

·		Details of t	he significa: (i)	ant beneficial owner	Detai	ils of the registered ov	wner (id	Particulars of the shares in	which significant beneficial interest is held b
	Sr. No.	Name	PAN	Nationality	Name	PAN	Nationality	Number of shares	Shareholding as a % of total no. of shares (% of (A+B+C
								Ν	IL



by the beneficial owner (in)	Data of exaction / convicition of similiant houseficial
(calculated as per SCRR, 1957) as a +C2)	Date of creation / acquisition of significant beneficial interest (IV)

PUNJAB NATIONAL BANK Shareholding Pattern as on 31 st December, 2024 Table VI - Statement showing foreign ownership limits									
	Board approved limits	Limits utilized							
As on shareholding date	20.00	5.85							
As on the end of previous 1st quarter	20.00	8.56							
As on the end of previous 2nd quarter	20.00	5.66							
As on the end of previous 3rd quarter	20.00	4.97							
As on the end of previous 4th quarter	20.00	3.28							



PUNJAB NATIONAL BANK
Shareholding Pattern as on 31 st December, 2024
Details of Shares which remain unclaimed for Public

Sr. No.	Number of Shareholders	Outstanding shares held in Demat or unclaimed suspense account	Voting rights which are frozen
1	463	94798	94798

